

Community Data Program Annual Meeting, 2020

Programme de données communautaires Rencontre annuelle, 2020

Virtual Meet-Up

Location: https://cdp.adobeconnect.com/theboardroom

Duration: 2 hours (1:30-3:30pm Eastern Standard Time)



Meeting Agenda

1. Welcome & Review of Agenda

- 2. Roundtable: Impact of COVID-19 on work and life
- 3. Highlights from 2019-2020 and Key Priorities for 2020-2021
- 4. Data Acquisition
- 5. Training & Capacity Building
- 6. Networking & Communication
- 7. COVID-19 Community Vulnerability Monitoring & Reporting tool
- 8. Discussion

9. Concluding Remarks

2. Roundtable: Impact of COVID-19 on members' work and life

3. Highlights from 2019-20/Key Priorities 2020-21

2019-2020 Highlights

- Transition to CCEDNet
- Maintain core mission: Data Acquisition, Training & Capacity Building, Networking
- Sustain Partnerships: LIPS Network, Prosper Canada (NFHI), CUSP (Energy Poverty)
- Develop resources for reaching modest capacity users
- Deliver a Member Survey

2020-2021 Priorities

- Strengthen the relationship with Statistics Canada
- Build strategic partnerships across sectors: Immigration, Economic Development and Public Health
- Fulfill 2020-2021 Schedule B
- Begin to prepare for census 2021
- Launch a data access service for modest capacity users
- Respond to COVID-19

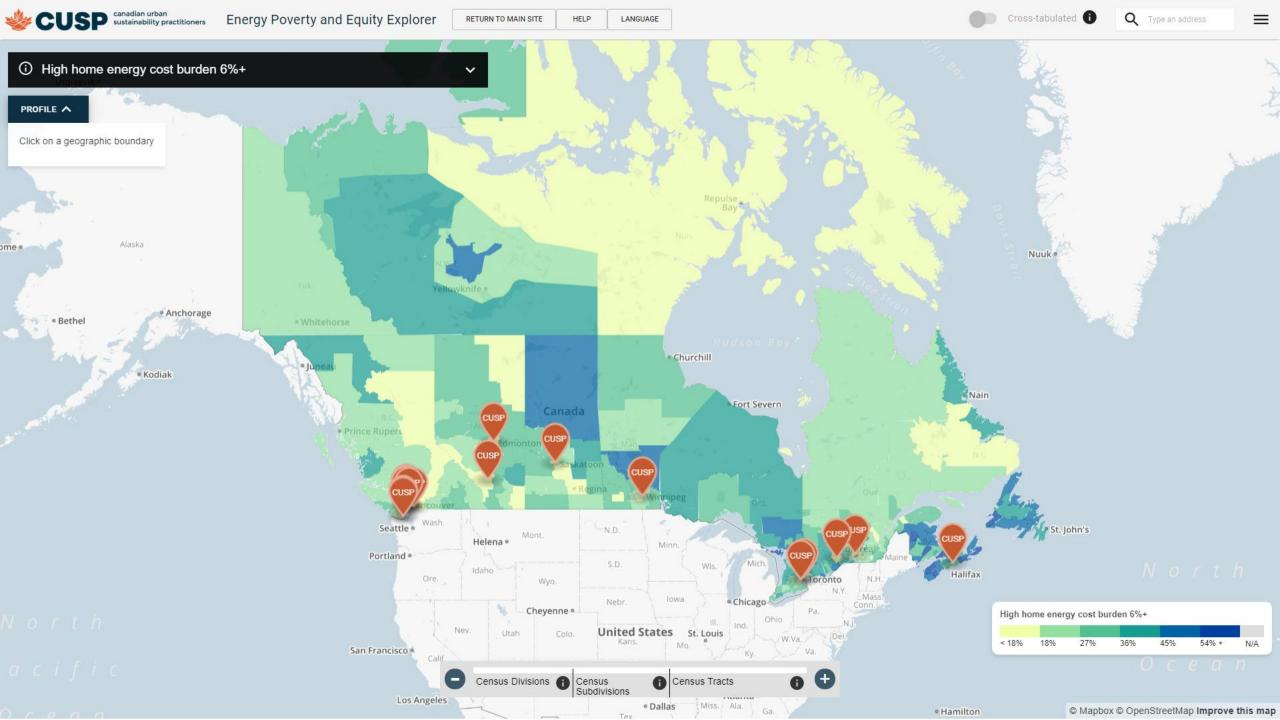


3.1 Deepening the Relationship with Statistics Canada: Four areas of cooperation

- 1. Data Purchasing Efficiencies
 - Especially Custom Geos
- 2. Training & Capacity Building
- COVID-19 Community
 Vulnerability Monitoring &
 Reporting Tool
- 4. Data Research & Development
 - including Modelling LFS/SHS/SFS/CCHS variables









4. Data Acquisition and Access: Highlights from 2019-2020 and Plans for 2020-2021



4.1 DPAWG meetings in 2019-2020

Data Purchase & Access Working Group Activities

"...helps...identify data needs, improve data access, acquire data, and address related technical concerns"

- Five meetings in 2019-2020 (one email update for cancelled meeting)
- Mostly data acquisition planning, still dominated by 2016 Census
- Troubleshooting, methodology questions, table specifications and format
- Meeting frequency decreased relative to 2018-2019

Thank you to all members of the DPAWG!

4.1 Highlights of 2019-2020 Data acquisition



- Postal Code Conversion File
- Canadian Business Counts (Jun/Dec)
- Building Permits
- TransUnion debt/bankruptcy scores
- Estimates of population by age and sex (intercensal population estimates)
- Labour Force Survey Estimates
- Canadian Survey on Disability



2016 Census

Standard geographies – 51 tables:

TGPs, custom tabulations, POW, semi-custom geos, CUSP home energy spending

Custom geographies – 27 tables:

TGPs, custom tabulations

2017 Taxfiler (T1FF) data – 64 tables:

Families, Individuals, Seniors, Financial Data, Charitable Donations, Migration

4.1 Top 10 data products in 2019-2020

Data product	Downloads	
Census Profile, 2016	311	
Target group profile of the population by age groups, Census, 2016	160	
Target group profile of the low-income population (LIM-AT), Census, 2016	159	
Target group profile of the population aged 65 and over, Census, 2016	139	
Target group profile of the recent immigrant population, Census, 2016	139	
Aboriginal household status (3), Age of the primary household maintainer (6), Core housing need		
status (3), Household type (7), Need criteria (12), Selected household statistics (5), and Tenure	132	
(3), 2016 Census		
Target group profile of the immigrant population, Census, 2016	126	
Postal Code Conversion File, released Dec 2018	117	
cted Language, Labour Force, Education, Income and Mobility Status Characteristics (73),		
Admission Category and Applicant Type (13), Period of Immigration (15) and Sex (3), 2016 Census	115 s	
Target group profile of visible minority, Census, 2016	111	
Target group profile of Aboriginal Identity, Census, 2016	106	

4.1 Top 10 data users in 2019-2020

Name	Organization	Downloads
Andrea Dort	Peel Region	370
Ted Hildebrandt	Halton Region	271
Stefka Patchova	Ottawa and Region	256
Peter Marriott	Vancouver	204
Lorraine Copas	Vancouver	133
Prerna Bhasin	Toronto	128
Beth Wilson	Toronto	121
Greg Landry	Nova Scotia	114
D'Arcy Springate-Floch	Ottawa and Region	107
Margarita Pronina	York Region	103

4.1 Top 10 downloaders by organization in 2019-2020

Member Organization	Downloads
Policywise for Children & Families	1793
Northern Policy Institute	353
City of Toronto	345
Community Development Halton	320
County of Simcoe	253
Region of Peel	237
City of Vancouver	236
Regional Municipality of Waterloo	234
Social Planning Toronto	234
City of Winnipeg	192

4.2 Plans for 2020-2021 Data acquisition: 2016 Census

Custom tabulations at standard geographies

- 5 Household/Family-level Target Group Profiles
- 5 Community Poverty Project tables
- 3 custom tabulations, including working poor table
- CUSP energy poverty table

Tables at custom geographies

- Household/Family-level Target Group Profiles
- One immigration-related custom tabulation



4.2 2020-2021 Data acquisitions – Taxfiler data

High Priority

- Income of Families (17 tables)
- Income of Individuals (12 tables)
- Income of Seniors (5 tables)
- Financial Data and Charitable Donations (24 tables)
- Migration Estimates (5 tables)
- Custom Working Poor
- Custom Income Inequality
- Custom Childcare cost tables
- Custom Custom modifications of standard tables (F-6, F-19, F-20 and I-13)

Low Priority

- Standard tables at CSD geography (F-19, F-20, I-13, F-1, F-6, I-5 and S-5)
- Custom geography geocoding and tables





4.2 2020-2021 Data acquisitions

High Priority

- Postal Code Conversion File
- Canadian Business Counts (June and December releases)
- Building Permits
- Intercensal estimates of population by age and sex
- Welfare Incomes, 2019

Low Priority

- Labour Force Survey Estimates at Economic Region and CMA
- Consumer and mortgage debt data, bankruptcy and credit risk scores from TransUnion – 2020 Q1

4.2 2020-2021 Data acquisitions

- Employment Insurance statistics CSD (CT?) level
- Labour Force Survey CSD level
- Longitudinal Immigration Database (IMDB) tables
- Canadian Internet Use Survey
- Canadian Index of Multiple Deprivation
- Canadian Housing Survey
- Tableau Reader
- Data Modelling Liquid Assets at CSD level

4.2 Outstanding issues and questions

- Limited production capacity at Statistics Canada
- Custom T1FF tabulations reduce scope of order
- Data modelling looking for partnership

5. Training & Capacity Building: Highlights from 2019-20 and Plans for 2020-21

The Goal: "Enable all CDP members to transform data products available from the CDP catalogue into evidence-based storytelling, reporting, planning and evaluation."

5.1 Highlights from 2019-20 Webinars

- Treasure Hunt Tips on searching the CDP Catalogue and finding data to solve problems (Program Orientations)
- Energy Poverty: What is energy poverty and how is it measured? (CDP Product Profile)
- Roundtable for Not-for-Profits (Transforming Data into Intelligence)



5.2 Plans for Webinars for 2020-2021

- Continue Webinars for 2020-2021
 - Orientations
 - Infographic on Immigration
 - Canadian Housing Survey
 - Poll on potential topics for webinars



5.3 Data access for high- and modest-capacity users

- Maintain the Community Data Catalogue
 - For High Capacity Users
- "Data on Demand" responsive service for modest capacity users
 - Build an Excel-compatible data warehouse of the most popular products
 - Deliver "Data on Demand" in Excel or Tableau Workbook formats
- Develop a Tableau Infographics library
- Launch a Program Analytics Page
 - Membership status by Consortium
 - Data usage by consortium and organisation
- Deliver training for users to access Tableau infographics



6. Networking and Communication

Highlights from 2019-20 and Plans for 2020-21

6.1 The CDP Newsletter



MAKING it COUNT

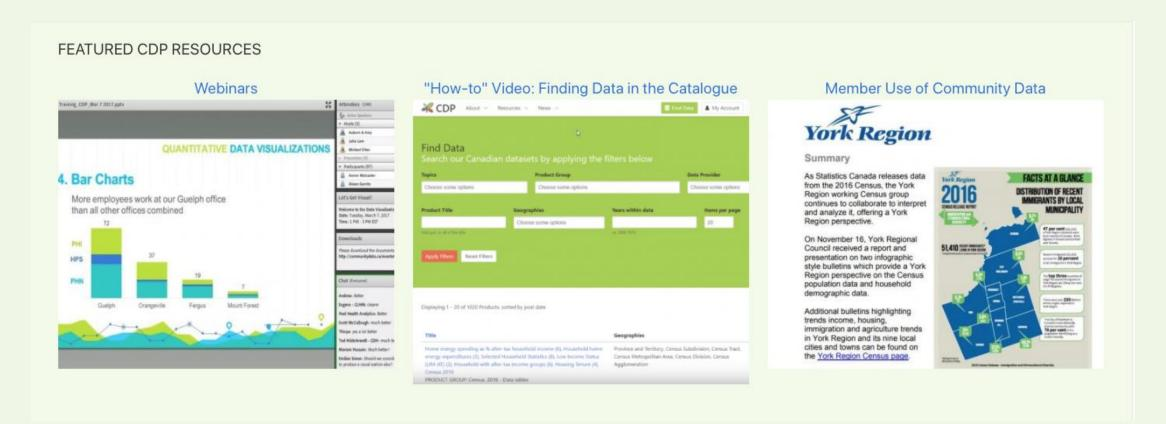
News from the CCEDNet Community Data Program Team

Volume 8, Issue 2 - February 2020

Table of Contents

- The 2020 User Survey
- The Community Data Program's transition to CCEDNet
- Webinars
- Data news

6.2 The Member (User) Survey





6.3 Community Snapshots

Albert Boakye, Social Planning Council of Winnipeg

Winnipeg Poverty Profile 2019





WINNIPEG POVERTY PROFILES SERIES

Winnipeg Seniors

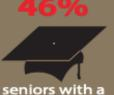


99,825 Winnipeggers are over the age of 65. This senior population accounts for 14.15% of Winnipeg's total population.





median income gap between male seniors and female seniors



seniors with a post-secondary education 9,025



senior households in core housing need 21.8%



seniors in the labour force



Based on 2016 Statistics Canada Census Data

7. Proposal to Monitor & Report on COVID-19 Community Vulnerability

Overall:

- Use CDP data to tell stories
- Rely on Tableau as a powerful analytical and visualisation tool
- A contribution to COVID-19 recovery

Goal:

- Serve as an awareness-raising and communications tool
- Create a framework for local monitoring & reporting
- Market the CDP by highlighting data sets



COVID19 Community Vulnerability Profile: Before, During, and Recovery

Data Product	Story/Variables
Canadian Business Counts	Changing profile of local business
Labour Force Survey	Unemployment rates
Employment Insurance	El claims by class of worker and type of benefit
Canadian Community Health	Snapshot of underlying health conditions
Survey	
Industry Canada Insolvency Data	# of business & consumer bankruptcies
TransUnion Credit Rating	Snapshot of Consumer debt
Census Demographic Data	
Neighbourhood Financial Health Index	Requires modelling Household Savings data
Statistics Canada Canadian Internet	Home Internet access
Use Survey	Canadians reporting Telework
Canadian Housing Survey	A range of housing-related indicators



8. Further Discussion

9. Concluding remarks

Michael Toye

Community Data Program Annual Meeting, 2020

Rencontre annuelle du Programme de données communautaires, 2020



